

Version 1,17th April 2020, Page 1 of 4

WaterMark AS/NZS 3718 Lic. WMKA0034

SAI Global

# CP Vandal Resistant <sup>1</sup>/<sub>2</sub> Turn Pillar Tap Cold/Hot/Warm

**PRODUCT CODES:** 

- 49829

## **SPECIFICATIONS**

- Chrome plate finish for easy cleaning and durability.
- Fitted with flow restrictor.
- Supplied with cold, hot and warm identification buttons.

**IMPORTANT**: All vandal resistant taps are tested in accordance with AS/NZS 3718 and leave our premises in good working order.

8.0

### **TECHNICAL DATA**

Inlet		1/2" BSP - Male
Outlet		Basin
Headwork		Cam Action
Working Pressure Range (kPa)	Min	50
	Max	500
Working Temperature Range (°C)	Min	5
	Max	60
Nominal Flow Rate (LPM)		7.85
Finish		Chrome
<b>NOTE:</b> Galvin Engineering continually strive to improve their produce.	cts. Specification	s may change without

### **PRE-INSTALLATION**

- Before installation, all lines must be flushed.
- Galvin Engineering recommends the installation of strainers and pressure reducing valves (when necessary) to ensure clean consistant supply. Debris or poor water quality could affect the performance of the unit.

410 Victoria Road, Malaga, Western Australia, 6090 Within Australia: 1300 514 074 Outside Australia P: +61 (0)8 9249 5900 F: +61 (0)8 9249 5916 sales@galvinengineering.com.au www.galvinengineering.com.au ABN: 78 008 719 382 PERTH | SYDNEY | MELBOURNE | BRISBANE | ADELAIDE







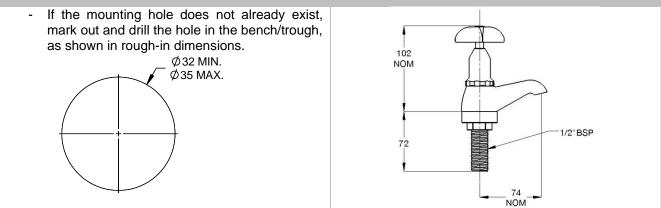
**Product Installation Guideline** 

Version 1,17<sup>th</sup> April 2020, Page 2 of 4

#### **TOOLS REQUIRED**


- Spanner or adjustable crescent
- Thread / sealant tape

#### PRE-INSTALLATION



#### INSTALLATION

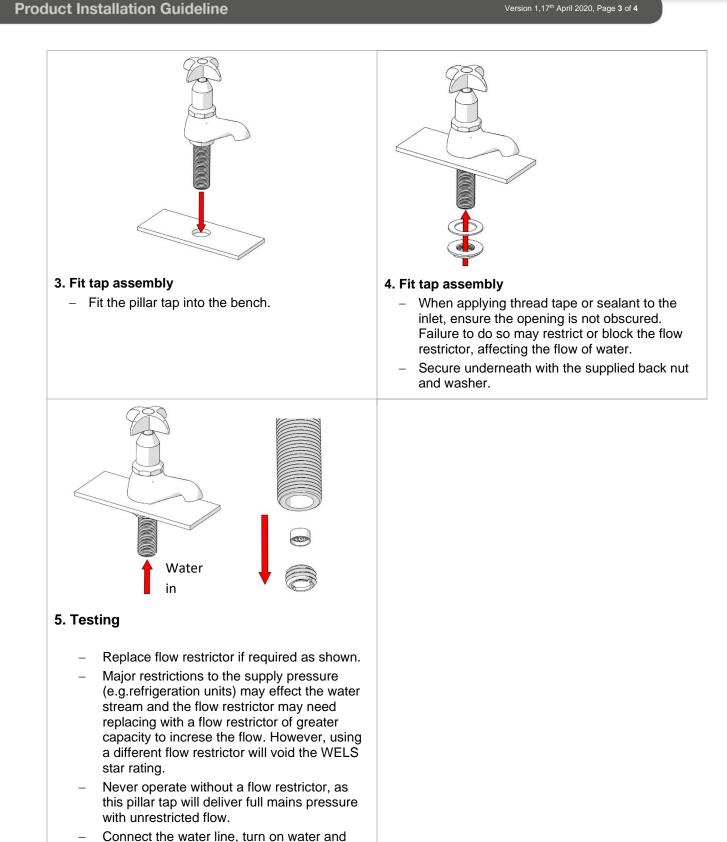
**IMPORTANT:** Galvin Engineering products must be installed in accordance with these installation instructions and in accordance with AS/NZS 3500, the PCA and your local regulatory requirements. Water and/or electrical supply conditions must also comply to the applicable national and/or state standards. Failing to comply with these provisions shall void the product warranty and may affect the performance of the product.



© Galvin Engineering Pty Ltd



#### Version 1,17th April 2020, Page 3 of 4



check for leaks and correct operation.



TROUBLESHOOTING			
PROBLEM	CAUSE	RECTIFICATION	
Water is not flowing or inconsistent flow.	Blocked flow regulator/ dirt in the cartridge / water supply not on.	Remove flow regulator from inlet and remove debris. Install an inline strainer to stop further blockages. Ensure water supply is turned on.	
Continous flow of water.	Top assembly cartridge loose or internally obstructed or damaged.	Remove cartridge, clean with water and re-grease spindle if required.	
Rate of flow inadequate.	The flow restrictor may not be satisfactory due to inadequate supply pressure.	Remove flow restrictor and replace with a flow restrictor of different capacity to suit (available from Galvin Specialised).	

### WARRANTY

The warranty set forth herein is given expressly and is the only warranty given by the Galvin Engineering Pty Ltd. With respect to the product, Galvin Engineering Pty Ltd makes no other warranties, express or implied. Galvin Engineering Pty. Ltd. hereby specifically disclaims all other warranties, express or implied, including but not limited to the implied warranties of merchantability and fitness for a particular purpose.

Galvin Engineering Pty Ltd products are covered under our manufacturer's warranty available for download from www.galvinengineering.com.au Galvin Engineering Pty Ltd expressly warrants that the product is free from operational defects in workmanship and materials for the warranty period as shown on the schedule in the manufacturer's warranty. During the warranty period, Galvin Engineering will replace or repair any defective products manufactured by Galvin Engineering without charge, so long as the terms of the Manufacturer's warranty are complied with.

The remedy described in the first paragraph of this warranty shall constitute the sole and exclusive remedy for breach of warranty, and Galvin Engineering Pty Ltd shall not be responsible for any incidental, special or consequential damages, including without limitation, lost profits or the cost of repairing or replacing other property which is damaged if this product does not work properly, other costs resulting from labour charges, delays, vandalism, negligence, fouling caused by foreign material, damage from adverse water conditions, chemical, electrical or any other circumstances over which Galvin Engineering has no control. This warranty shall be invalidated by any abuse, misuse, misapplication, improper installation or improper maintenance or alteration of the product.

410 Victoria Road, Malaga, Western Australia, 6090 Within Australia: 1300 514 074 Outside Australia P: +61 (0)8 9249 5900 F: +61 (0)8 9249 5916 sales@galvinengineering.com.au www.galvinengineering.com.au ABN: 78 008 719 382 PERTH | SYDNEY | MELBOURNE | BRISBANE | ADELAIDE

